

International Review of Management and Marketing

ISSN: 2146-4405

available at http: www.econjournals.com

International Review of Management and Marketing, 2024, 14(5), 113-125.



Mapping the Landscape of Brand Equity Research: A Bibliometric Analysis of SCOPUS Data (1993-2023)

Chuan Zheng, Munirah Khamarudin*, Azanin Ahmad

School of Business Management, Marketing, Universiti Utara Malaysia, Sintok, Malaysia. *Email: irahdin@uum.edu.my

Received: 07 April 2024 **Accepted:** 26 July 2024 **DOI:** https://doi.org/10.32479/irmm.16620

ABSTRACT

This study aims to conduct a comprehensive bibliometric analysis of brand equity research from 1993 to 2023, focusing on identifying influential publications, authors, journals, theoretical models, thematic evolution, and potential research gaps. The research employs a rigorous methodology, initially analyzing 1,483 articles from 449 sources from the SCOPUS database. Various analytical techniques by VOSviewer and Biblioshiny, including source, author, document, thematic, and keyword analysis, are utilized to extract insights. Key findings include the identification of influential publications, authors, and journals, as well as the categorization and models of brand equity. Additionally, prominent theoretical models are highlighted, alongside emerging topics and research clusters. This study provides valuable insights for researchers, practitioners, and policymakers in understanding the foundational elements and contemporary trends in brand equity research. This research contributes to the literature by offering a comprehensive and up-to-date analysis of brand equity research, highlighting existing knowledge gaps and potential avenues for future investigation.

Keywords: Brand Equity, Brand, Bibliometric Analysis, Thematic Review, Literature Review

JEL Classification: M31

1. INTRODUCTION

Brand equity stands as a foundational construct, emblematic of the intrinsic value that a brand bestows upon consumers, businesses, and an array of stakeholders (Cannella et al., 2009). It is a formidable bastion against consumer disengagement (Husnain et al., 2020), and a linchpin for forays into nascent markets, product launches, and the preservation of brand congruence across diverse product lines (Mourad et al., 2011). Robust brand equity amplifies a firm's intrinsic worth, precipitating market dominance, revenue escalation, and a competitive edge within the industrial milieu (Baldauf et al., 2003). Additionally, it facilitates brand diversification and market entries, augmenting the efficacy of strategic brand maneuvers (Lassar et al., 1995).

While extant scholarly inquiries have delved into specific facets of brand equity research, a conspicuous lacuna persists in deciphering the translational implications of these findings for actionable brand management strategies and strategic market positioning (Christodoulides and de Chernatony, 2010). Similarly, explorations into the nexus between product innovation and brand equity yield tantalizing insights yet beckon further elucidation concerning the contextual determinants shaping these dynamics (Dressler and Paunovic, 2021; Nørskov et al., 2015). Hence, a comprehensive bibliometric analysis spanning multifarious disciplinary vistas and encapsulating the expansive purview of brand equity research assumes imperative precedence.

Through the prism of bibliometric scrutiny, this scholarly endeavor endeavors to bridge these chasms and furnish a panoramic comprehension of the intellectual fabric and evolutionary trajectories endemic to the domain of brand equity. Specifically, this inquiry endeavors to interrogate the following interrogatives:

RQ1: What are the most influential publications, authors, and journals in brand equity research?

This Journal is licensed under a Creative Commons Attribution 4.0 International License

- RQ2: What are the basic theoretical research models and relative literature of brand equity research?
- RQ3: What is the thematic evolution of brand equity research over time, including emerging topics and research clusters?
- RQ4: What potential research gaps and opportunities exist for future investigations in brand equity?

2. REVIEW OF LITERATURE

Aaker (1991) describes it as the collection of brand assets and liabilities associated with the brand's name and symbol, which contribute to or detract from the value delivered by a product or service to the firm and its customers, while Keller (1993) defines as the differential effect of brand knowledge on consumer response to marketing efforts. However, according to (Wood, 2000), brand equity represents the intangible assets linked to a brand, including brand loyalty, brand awareness, brand associations, and perceived quality. Kapferer (2005) figures out that brand equity encompasses the net cash flow generated by the brand, accounting for the costs of capital invested in marketing and operations. More recently, brand equity is defined as a set of perceptions, attitudes, knowledge, and behaviors on the part of consumers that result in increased utility and allow a brand to command greater demand and potentially higher prices (Abdullah and Siraj, 2016; Guha et al., 2021; Loudiyi et al., 2022). Moreover, brand equity extends beyond consumer perceptions to include employee-based brand equity, societal impact, and financial performance (Kim et al., 2003; King and Grace, 2009; Parrish and Nevins, 2023).

According to the literature, brand equity encompasses several categories. Customer-based brand equity (CBBE), introduced by Keller (1993), emphasizes brand awareness and associations' influence on consumer responses, reflecting individual perceptions (Colicev et al., 2018; Wood, 2000). Shaped by consumer knowledge and marketing efforts, CBBE's pivotal role in brand development is highlighted (Kumar et al., 2018; Triono et al., 2021). Sales-based brand equity (SBBE), is conceived as marketplace manifestations of the perceptual measures derived from the CBBE conceptualization (de Almeida et al., 2020), highlighting the importance of integrating sales performance metrics with consumer perceptions to holistically assess brand equity. Comparatively, CBBE focusing on consumer perceptions of the brand, while SBBE concentrates on the brand's position in a choice or market share model (Datta et al., 2017). Additionally, employee-based brand equity (EBBE), encompasses the value contributed by employees through their attitudes and behaviors, crucial for brand management (King and Grace, 2010; Sirianni et al., 2013). It emphasizes aligning employee behavior with brand positioning to enhance brand evaluation and customer-based brand equity (Theurer et al., 2018).

While financial-based brand equity (FBBE) focuses on a brand's financial performance and its value to the firm in terms of generating cash flows and contributing to the overall economic value of the organization (Kim and Yoon, 2018; Wei, 2022). Unlike CBBE, which is centered on consumer responses to brand marketing efforts, FBBE delves into the financial implications of

brand value for the firm (Lassar et al., 1995; Tong and Hawley, 2009). It plays a crucial role in assessing changes in a brand's equity within the market and its impact on the firm's economic value (Kim and Yoon, 2018). Moreover, FBBE has been associated with various factors such as advertising expenditures, intellectual capital, and corporate social responsibility practices, indicating the multidimensional nature of financial-based brand equity (Huang and Liu, 2022; Nguyen et al., 2015; Zahari et al., 2020). Besides, identity-based Brand Equity (IBBE), akin to Keller's CBBE model, centers on consumer perceptions and associations with a brand. While CBBE emphasizes the customer-brand relationship, IBBE explores how a brand's identity influences consumer behaviors (Kuhn et al., 2008; Qiao and Wang, 2017). Furthermore, IBBE considers how a brand's image contributes to its overall value, aiding differentiation and enhancing perceived value (Manimont et al., 2022; Tasci, 2020).

As for model of brand equity, Aaker's CBBE Model, introduced in 1991, comprises five key components: Brand loyalty, brand awareness, perceived brand quality, brand associations, and proprietary brand assets (Seehanam et al., 2018), which has been widely used and validated in various contexts (Rodrigues and Martins, 2016; Tasci, 2020). However, some criticisms and gaps have been raised regarding the model, particularly concerning the inclusion of brand loyalty as a behavioral outcome of CBBE (Oppong et al., 2022), like the absence of perceived value as a component (Zarantonello et al., 2020). Moreover, the model has been criticized for not fully capturing the behavioral and attitudinal nature of loyalty (Tasci, 2020), and the need to address brand association strength (French and Smith, 2013). Additionally, in tourism destination settings, the applicability of Aaker's CBBE model has been questioned, indicating a gap in the model's adaptability across different industries (Ekinci et al., 2023). Besides, Aaker's CBBE model does not consider the interrelationship between the CBBE sources before brand equity is achieved (Ekinci et al., 2023).

Keller's CBBE model, introduced in 1993, offers a comprehensive framework for evaluating and managing brand equity from the perspective of individual consumers, focusing largely on emotions (Su and Tong, 2015). It has been compared and integrated with Aaker's model in various studies (Datta et al., 2017; King and Grace, 2010; Stukalina and Pavlyuk, 2021). Furthermore, Keller's CBBE model has identified certain gaps in the model. For instance, the development of CBBE is not a linear or single-pathway process, suggesting that 's model may oversimplify the complexity of brand equity formation (Chatzipanagiotou et al., 2016). In addition, the importance of building strong customer-brand relationships could be further integrated into Keller's original model to enhance its effectiveness (Qiao and Wang, 2017).

Yoo and Donthu's BE Model, building upon Aaker and Keller's conceptualizations of brand equity, comprises three sections: the marketing mix, the traditional brand equity dimensions, and overall brand equity. Using a hierarchical format, the marketing mix, the 4Ps, are taken as input to brand equity dimensions (brand loyalty, brand awareness, perceived quality, and brand association) from the perspective of brand cognition (Li et al., 2016; Li and Ellis,

2014). Furthermore, Yoo and Donthu's advocacy for incorporating brand personality measures into consumer-based brand equity has influenced the direction of future research in the field of brand management (Pappu et al., 2005). However, the results of this model need to be treated with caution when applied to service brand equity because of different findings from the mainstream brand equity models (Christodoulides et al., 2015; Lee and Back, 2010; Nam et al., 2011).

The Destination Brand Equity Model, introduced by Boo et al. (2009), offers insights into tourists' perception of destination brands, highlights its multidimensional nature in the tourism industry, enhancing comprehension of brand value. Furthermore, research of this model has continuously been refined and enhanced this model over time. For instance, (Chen and Myagmarsuren, 2010) expanded their destination brand equity model to include perceived service quality, destination awareness, and image. Brand authenticity and revisit intentions emerge as critical elements (Shi et al., 2022). Moreover, (Herrero et al., 2017) examine destination brand hierarchy and its effects. Additionally, (Ekinci et al., 2023) propose an integrative model linking destination brand equity and tourist satisfaction. Besides, (San Martín et al., 2019) propose a seven-dimensional model, covering aspects like brand awareness, physical and interaction quality, brand congruence, identification, trust, and loyalty.

3. RESEARCH METHODOLOGY

Bibliometric analysis of literature involves a systematic examination of published works within a specific field or topic to identify trends, patterns, and relationships among authors, organizations, and research themes (Varsha et al., 2021). This analysis often utilizes techniques such as co-word analysis to map the scientific landscape and visualize connections between different concepts or keywords (Kusumaningrum, 2023). In the context of brand equity, bibliometric analysis can help in understanding the key themes, influential authors, and the interplay between different factors impacting brand equity (Akgözlü and Kılıç, 2021; Sinurat and Dirgantara, 2021). This analysis also shed light on the relationships between brand equity and other constructs such as brand loyalty, brand experience, and consumer behavior (Lee and Leh, 2011; Leone et al., 2006).

To navigate the vast body of literature on brand equity, identify research gaps, and inform future studies and strategic decisions in the field of branding, this study utilizes bibliometric approaches of literature on Scopus. In the analysis performed for English language articles, Business Management and Accounting, Social Science, publications containing the words: TITLE (brand AND equity) AND PUBYEAR >1989 AND PUBYEAR <2024 AND (LIMIT-TO (SUBJAREA, "BUSI") OR LIMIT TO (SUBJAREA, "SOCI") OR LIMIT-TO (SUBJAREA, "ECON")) AND (LIMIT-TO (DOCTYPE, "ar")) AND (LIMIT-TO (LANGUAGE, "English")). As a result of the scanning, 1483 articles were found.

With the results, this study utilizes a multifaceted bibliometric approach (Figure A, in Appendix A) to comprehensively analyze these articles on brand equity, by utilizing VOSviwer and R-Studio

Biblioshiny. The analysis encompasses initial analysis, citation analysis, author analysis, geographical analysis, and thematic analysis, employing keyword visualization techniques.

4. RESULTS

4.1. Initial Analysis

As is shown in Table 1, the analysis covers 1,483 articles published between 1993 and 2023 from 449 sources. The annual growth rate is 12.45%, with an average document age of 8.2 years and 44.42 citations per document. In total, 72,261 references, 611 indexed keywords, and 2,977 author keywords across 3,096 authors are involved, with 2.67 co-authors per document on average, and 25.29% international co-authorships. Single-author documents make up 215 of the totals. The annual growth rate of publications in this field is 12.45%, indicating a steady increase in research activity over the years. The average age of the documents is 8.2 years, suggesting a relatively recent body of literature. On average, each document receives 44.42 citations, indicating a high level of influence and impact within the field.

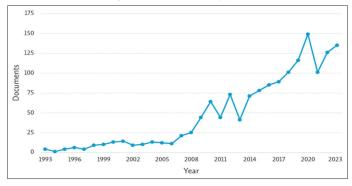
Figure 1 shows the number of documents published in the research area from 1993 to 2023. In the initial years, starting from 1993, the publication output remained relatively low, with modest fluctuations. However, from the mid-2000s onwards, such as 2020 and 2023, a distinct upward trajectory can be observed, suggesting

Table 1: Main information

Description	Results
Timespan	1993:2023
Sources (Journals, Books, etc)	449
Documents	1483
Annual Growth Rate %	12.45
Document Average Age	8.2
Average citations per doc	44.42
References	72261
Keywords Plus (ID)	611
Author's Keywords (DE)	2977
Authors	3096
Authors of single-authored docs	182
Single-authored docs	215
Co-Authors per Doc	2.67
International co-authorships %	25.29
Article	1483

Source: Constructed by authors using data from the Scopus database

Figure 1: Documents by year



Source: Constructed by authors using data from the Scopus database

an intensification of research efforts and an increasing relevance of the topic in contemporary academic discourse. This pattern is characteristic of research areas that have gained momentum over time, potentially driven by factors such as technological advancements, emerging theoretical frameworks, or heightened societal or industrial relevance.

The Three-Field Plot (Figure 2) presents a visualization of author keywords (DE), source titles (SO), and country affiliations (AU CO) related to the research area under analysis. The visualization is structured as a density map, where the size and intensity of the labels correspond to the frequency or prominence of the respective entities. On the left side, source titles are displayed, with "Journal of Business Research" and "Journal of Product and Brand Management" and "Journal of Product and Brand Management" appearing as the most prominent sources, suggesting their significance in publishing research within this field. In the middle section, the author keywords are depicted, with "brand equity" standing out as the central and largest term, indicating its importance as a core concept in the research area. Other notable keywords include "brand loyalty" "brand awareness," "perceived quality," and "consumer-based brand equity" among others, reflecting the various dimensions and constructs related to brand equity. On the right side, the country affiliations are represented, with the United States, India, China, and Spain appearing as the most significant contributors to the research area based on the size of their labels. Other countries such as Malaysia, Iran, Korea, United Kingdom, Indonesia, and Australia are also visible, suggesting international collaboration and diverse geographical representations within the field.

4.2. Source Analysis

Table 2 highlights the top 15 prolific sources in the research domain, showcasing their impact based on publication frequency. The "Journal of Business Research" leads with 58 articles, followed closely by the "Journal of Product and Brand Management" with 54 articles. Other influential sources include

the "Journal of Brand Management," "Sustainability" and the "European Journal of Marketing" These sources cover diverse domains such as retailing, logistics, and industrial marketing. Sub-domains like product and brand management, promotion, and marketing intelligence are also well-represented. This ranking provides valuable insights into core publication outlets driving knowledge dissemination within the research area.

Figure 3 depicts the cumulative occurrences of articles published in five reputable academic journals spanning the time from 1993 to 2023. European Journal of Marketing has published the highest cumulative number of articles by 2023, exceeding 60 occurrences. Journal of Business Research shows the steepest increase in publication rate, especially after around 2014, indicating rapid growth in recent years. Journal of Brand Management and Journal of Product and Brand Management have seen steady growth over time, though at a slower pace compared to Journal of Business Research. Lastly, International Journal of Retail and Distribution Management has had the slowest publication growth among these 5 journals based on its cumulative occurrence count. In conclusion, all 5 journals experienced consistent upward trajectories, indicating increasing academic research output in their respective fields over the 30-year period examined.

Figure 4 illustrates the publication trend for the *Journal of Brand Management*, which exhibits a cyclical pattern with peaks occurring approximately every 4 years, suggesting a potential correlation with the frequency of publishing special issues or themed volumes. It displays a similar cyclical pattern to *Journal of Product and Brand Management*, albeit with higher overall publication counts and slightly different peak years. *Sustainability Switzerland*, a journal that appears to have a relatively recent inception, as indicated by the initial data points starting around 2010, demonstrates an overall increasing trend in publication output, with some fluctuations along the way. While *the European Journal of Marketing*, which exhibits a consistent cyclical pattern throughout the time frame, with regular peaks and troughs in its

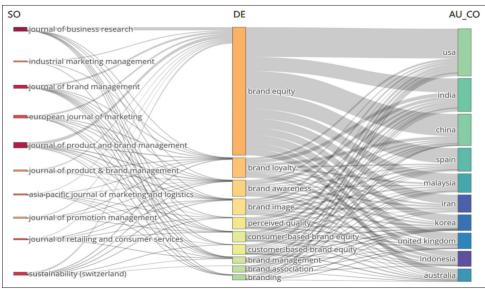


Figure 2: Three-field plot

Source: Constructed by authors using data from the Scopus database

Table 2: The 15 most relevant sources

Sources	Articles
Journal of Business Research	58
Journal of Product and Brand Management	54
Journal of Brand Management	37
Sustainability (Switzerland)	29
European Journal of Marketing	27
Journal of Retailing and Consumer Services	24
Asia Pacific Journal of Marketing and Logistics	19
Industrial Marketing Management	18
Journal of Product and Brand Management	18
Journal of Promotion Management	17
Marketing Intelligence and Planning	17
Tourism Management	16
International Journal of Bank Marketing	15
Service Industries Journal	14
International Journal of Hospitality Management	13

Source: Constructed by authors using data from the Scopus database

publication counts. Lastly, *Journal of Business Research* maintains a relatively stable publication rate over the years, with minor fluctuations but no distinct cyclical pattern observed.

4.3. Author Analysis

Table 3 shows the 15 most relevant authors. The table provides a quantitative overview of the research productivity and impact of these 15 authors within their respective field, enabling further analysis and comparisons based on their publication records and collaborative patterns. Notably, the authors GIL-SAURA I and GUZMÁN F share the highest article count of 13, while their fractionalized article counts are both 4.33. This suggests that these authors may have collaborated extensively with co-authors on their published works. Similarly, LIU C-H and ŠERIĆ M have 11 and 9 articles, respectively, with fractionalized counts of 4.20 and 4.25, indicating potential collaborative efforts. Conversely, authors such as PIKE S, TASCI ADA, and KELLER KL exhibit relatively high fractionalized article counts compared to their total article counts, implying a higher degree of sole authorship or a more significant contribution as lead authors in their publications.

In Table 4, the top 15 authors' local impact are illustrated by the h_index, h_index, m_index, total citations (TC), number of publications (NP), and publication year start (PY_start). The h_index, also known as the Hirsch index, was introduced by Hirsch as an indicator for lifetime achievement (Jin et al., 2007). It has gained significant attention in the scientific community due to its ability to measure the scientific production of researchers effectively (Alonso et al., 2010). In table 4, authors with higher h-index values, such as GIL-SAURA I (h_index = 10) and GUZMÁN F (h_index = 9), are considered more influential within the field.

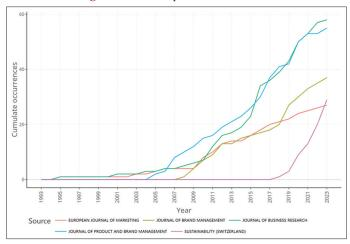
The g_index, a metric in scientometrics, complements the h_index by considering citations from highly cited articles while retaining some advantages of the h-index (Zhang, 2010). It has been recognized as a valuable tool for measuring citation-based scholarly activity, particularly in fields like radiation oncology (McClelland et al., 2019). Authors like GIL-SAURA I (g index = 13) and LIU C-H (g index = 11) have higher

Table 3: Most relevant authors

Authors	Articles	Articles Fractionalized
Gil-Saura I	13	4.33
Liu C-H	11	4.20
Guzmán F	10	4.33
Šerić M	9	4.25
Christodoulides G	8	3.17
Del Barrio-García S	8	2.75
Ko E	8	2.51
Mukherjee S	8	3.25
Pappu R	8	3.03
Altaf M	7	2.33
Dwivedi A	7	2.50
Girard T	7	2.20
Pike S	7	3.67
Pinar M	7	2.20
Tasci Ada	7	4.83

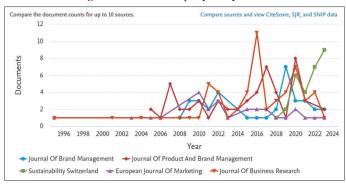
Source: Constructed by authors using data from the Scopus database

Figure 3: Sources' production over time



Source: Constructed by authors using data from the Scopus database

Figure 4: Documents per year by source



Source: Constructed by authors using data from the Scopus database

g_index values, indicating a significant number of highly cited publications.

Besides, the m_index, as a modification of the h_index, appropriately accounts for multiple co-authorships, providing a more nuanced evaluation of researchers' scientific output in collaborative settings (Schreiber, 2008). By considering co-authorship patterns, the m_index offers a refined approach to assessing research productivity and impact, particularly in fields

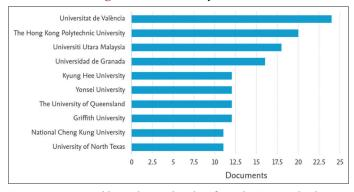
where collaborative authorship is prevalent (Al-Mosawi, 2020). Authors such as *GIL-SAURA I* (m-index = 0.769) and *LIU C-H* (m-index = 0.692) have higher m-index values, suggesting significant individual contributions.

4.4. Document Analysis

Figure 5 presents a horizontal bar chart that displays the number of documents affiliated with various universities or institutions. Firstly, the University of Valencia holds the highest number of documents, approximately 24. The *Hong Kong Polytechnic University* (20 documents) and *Universiti Utara Malaysia* (18 documents) follow closely. Additionally, the *Universidad de Granada is ranked 4th* with the number of documents of 16. *Kyung Hee University, Yonsei University, University of Queensland,* and *Griffith University* have almost the same number of documents, approximately 12. Finally, the *National Cheng Kung University* and the *University of North Texas* have a slightly lower document count, around 11. By providing a visual representation of the distribution of documents across various academic institutions, it allows for a comparative analysis of their research output or scholarly contributions.

The analysis of the top 15 Most Locally Cited Documents (Table 5) reveals several key insights into the realm of consumer-based brand equity. Firstly, the seminal work by (Yoo and Donthu, 2001) on developing and validating a multidimensional consumer-based brand

Figure 5: Documents by affiliation



Source: Constructed by authors using data from the Scopus database

equity scale stands out as the most locally cited document, indicating its foundational importance in the field. Besides, (Yoo et al., 2000) exploration of selected marketing mix elements and brand equity, along with (Aaker and Joachimsthaler, 2000) study on measuring brand equity across products and markets, further underscore the significance of understanding brand equity within different contexts and dimensions. Furthermore, (Pappu and Quester, 2006) empirical examination on whether customer satisfaction leads to improved brand equity demonstrates a notable local/global citation ratio, indicating its particular relevance within the local academic discourse.

Additionally, various documents, such as Netemeyer et al. (2004) and Boo et al. (2009), delve into facets of customer-based brand equity, enriching the understanding of how consumers perceive and engage with brands. The interplay between brand equity and other marketing concepts, including customer satisfaction, brand loyalty, and consumer responses, is explored in Nam et al. (2011) and Buil et al. (2013), highlighting the interconnectedness of these constructs in shaping consumer behavior. Besides, the diverse range of industries and contexts examined, such as retail brands, destinations, the beverage industry, and the Chinese clothing market, reflects the breadth of applicability of brand equity concepts across different sectors.

4.5. Thematic Analysis

Six Clusters are formed based on the bibliometric keyword cooccurrence analysis (Figure 6), illustrating the interdisciplinary nature of marketing research, integrating concepts from tourism, consumer behavior, brand management, sustainability, and quantitative analysis. The interconnections between clusters suggest potential areas for cross-pollination and the integration of diverse methodologies and perspectives within the field of marketing.

Among them, Cluster 1 is centered around tourism marketing, representing studies focused on consumer behavior, market segmentation, and strategic marketing within tourism and industry. Cluster 2 is primarily related to consumer behavior and brand equity in the broader context of marketing and e-commerce. Cluster 3 is dedicated to human behavior research,

Table 4: Top 15 Authors' Local Impact

Table 4. Top 13 Author	15 Local Impact					
Element	h_index	g_index	m_index	TC	NP	PY_start
Gil-Saura I	10	13	0.769	422	13	2012
Guzmán F	9	10	1	377	10	2016
Liu C-H	9	11	0.692	463	11	2012
Christodoulides G	8	8	0.381	816	8	2004
Šerić M	8	9	0.615	340	9	2012
Del Barrio-García S	7	8	1.167	250	8	2019
Dwivedi A	7	7	0.538	378	7	2012
Ko E	7	8	0.538	1536	8	2012
Pappu R	7	8	0.35	1784	8	2005
Tasci Ada	7	7	0.467	146	7	2010
Altaf M	6	7	0.75	94	7	2017
De Chernatony L	6	6	0.353	1049	6	2008
Girard T	6	7	0.429	175	7	2011
Pike S	6	7	0.333	646	7	2007
Pinar M	6	7	0.429	175	7	2011

TC: Total citations, NP: Number of publications, PY_start: Publication year start Source: Constructed by authors using data from the Scopus database

Table 5: Top 15 locally cited documents

Table 5: Top 15 locally cited documents						
Documents	Author, Year, Source	LC	GC	LC/GC	NCL	NGC
				Ratio (%)		
Developing and Validating a Multidimensional	Yoo 2001, J Bus Res	525	1673	31.38	12.09	8.82
Consumer-Based Brand Equity Scale						
An Examination of Selected Marketing Mix Elements and	Yoo 2000, J Acad Mark Sci	457	1771	25.80	8.49	5.37
Brand Equity						
Measuring Brand Equity Across Products and Markets	Aaker 1996, Calif Manage Rev	297	1846	16.09	4.41	4.44
Does Customer Satisfaction Lead to Improved Brand	Pappu 2005, J Prod Brand Manage	223	532	41.92	4.84	2.47
Equity? An Empirical Examination of Two Categories of						
Retail Brands						
Brand Equity, Brand Preference, and Purchase Intent	Cobb-Walgren 1995, J Advert	203	733	27.69	3.03	2.84
Developing and Validating Measures of Facets of	Netemeyer et al. 2004, J Bus Res	162	748	21.66	5.75	5.50
Customer-Based Brand Equity						
A Model of Customer-based Brand Equity and Its	Boo 2009, Tour Manage	161	463	34.77	12.34	8.29
Application to Multiple Destinations						
Cultivating Service Brand Equity	Berry 2000, J Acad Mark Sci	133	1026	12.96	2.47	3.11
Consumer-based Brand Equity Conceptualisation and	Christodoulides 2010, Int J Mark Res	130	331	39.27	13.62	3.62
Measurement: A literature Review						
Customer-based Brand Equity for a Destination	Konecnik 2007, Ann Tour Res	129	495	26.06	6.64	4.55
Brand Equity as a Signaling Phenomenon	Erdem 1998, J Consum Psychol	114	1171	9.74	5.40	6.10
Determinants of the Brand Equity: A Verification Approach	Atilgan 2005, Mark Intell Plann	107	248	43.15	2.32	1.15
in the Beverage Industry in Turkey						
Brand Equity, Brand Loyalty and Consumer Satisfaction	Nam 2011, Ann Tour Res	93	501	18.56	9.09	6.70
The Influence of Brand Equity on Consumer Responses	Buil 2013, J Consum Mark	87	208	41.83	8.87	4.36
Creating Brand Equity in the Chinese Clothing Market:	Tong 2009, J Prod Brand Manage	79	204	38.73	6.06	3.65
The Effect of Selected Marketing Activities on Brand						
Equity Dimensions						

LC: Local citations, GS: Global citations, NLC: Normalized local citations, NGC: Normalized global citations Source: Constructed by authors using data from the Scopus database

Cluster 1

Cluster 5

Conspetitiveness corporate ocial responsibilit

Cluster 2

Surveys brand equity

remainered

framework

framework

conceptual framework

formularized

tourist destination

conceptual framework

formularized

consumption behavior

tourist market

consumption behavior

framework

tourist attraction

Service sector unled states

Cluster 6

hotel ledustry

heritage tourism

framework

formularized

fo

Figure 6: Co-occurrence network

Source: Constructed by authors using data from the Scopus database

potentially incorporating psychological and sociological perspectives. *Cluster 4* encompasses research methodologies and data analysis techniques, representing studies focused on empirical data analysis, model validation, and performance evaluation in various industrial or business contexts. *Cluster 5* is centered around the concept of sustainability, representing research on sustainable business practices, consumer attitudes towards sustainable products or services, and the competitive advantages associated with sustainability initiatives. Lastly,

Cluster 6 involves consumer behavior research, particularly in the service and retail industries.

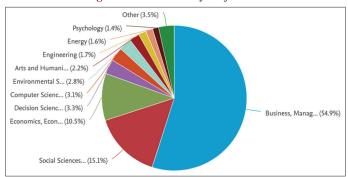
The pie chart in Figure 7 illustrates the distribution of academic disciplines, with the majority focused on themes: "Business, Management" (64.9%), followed by "Social Sciences" (15.1%) and "Economics" (10.5%). Other notable areas include "Decision Sciences" (3.3%), "Computer Science" (3.1%), and "Environmental Studies" (2.8%). Smaller slices represent "Arts

and Humanities," "Engineering," "Energy," "Psychology," and "Other" disciplines.

4.6. Keyword Analysis

Figure 8 depicts marketing-related concepts, particularly in tourism and consumer behavior. Prominent terms include "marketing," "equity," "consumption behavior," and "tourist destination" indicating their significance. Other notable words like "perception," "brand equity," "tourism management," and "service quality"

Figure 7: Documents by subject area



Source: Constructed by authors using data from the Scopus database

Figure 8: Word cloud



Source: Constructed by authors using data from the Scopus database

reflect various aspects of marketing research. Specific emphasis is on the tourism domain, with terms like "tourism market" and "heritage sector." Additionally, terms such as "decision making," "human," and "China" suggest incorporation of decision processes, human factors, and geographic focus. Overall, the word cloud provides a visual summary of key marketing themes, with emphasis on tourism, consumer behavior, and brand equity.

Figure 9, spanning from 2000 to 2024, delineates the cumulative occurrences of various terms, elucidating their temporal trends. Notable observations emerge: "BRAND EQUITY" depicts sustained scholarly interest, while "CHINA" experiences notable growth post-2010, signaling increased attention to China-related themes. Both "CONSUMPTION BEHAVIOR" and "EQUITY" exhibit gradual yet consistent growth patterns, underscoring sustained scholarly scrutiny. Similarly, "MARKETING," "PERCEPTION," and "RETAILING" display parallel growth, indicative of enduring relevance. "SUSTAINABILITY" and "TOURISM MARKET" show slower but steady growth, suggesting mounting interest. Conversely, "TOURIST DESTINATION" exhibits the slowest growth rate, implying relatively diminished scholarly focus.

Figure 10 uncovers dynamic trends over time. Firstly, a surge in sustainability and corporate social responsibility reflects a growing commitment to ethical practices. Meanwhile, themes like perception, stakeholders, and China maintain consistent relevance. In tourism research, fluctuations are observed, but stability prevails in consumption behavior, retailing, and brand equity. Methodological dynamics are evident, with variable prominence in modeling, empirical analysis and theorietical study terms. Lastly, variability in concepts related to the service sector, travel behavior, and consumption behavior underscores the dynamic nature of academic and industry focus areas.

5. DISCUSSION

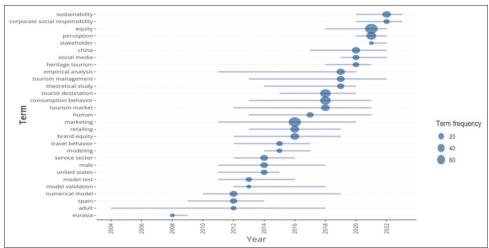
In the examination of RQ1, Tables 3-5 provide a robust dataset, enabling researchers to discern the most influential publications,

Cumulate occurrences 2003 2001 2017 TOURIST DESTINATION

Figure 9: Words' Frequency over Time

Source: Constructed by authors using data from the Scopus database

Figure 10: Trend topics



Source: Constructed by authors using data from the Scopus database

Table 6: Potential affective factors on BE and relative considerations

IVs	DVs	Sources
Social media	BE	(Bruhn et al., 2012)
Brand alliance	BE	(Mohd et al., 2007)
Brand experience	BE	(Ding and Tseng, 2015)
Changing country of origin	BE	(Pappu et al., 2006)
C2C interactions in social media	BE	(Dwivedi et al., 2019)
Other stakeholders	BE	(Lai et al., 2010)
Individual gamification elements'	BE	(Xi and Hamari, 2020)
Sales promotions	BE	(Kim et al., 2003)
Customer experience	BE	(Biedenbach and Marell, 2010)
Brand personality	CBBE	(Algharabat et al., 2020)
Social self-expression		
Blocking	Brands	(Van Osselaer and Alba, 2000)
Social media marketing	Brand image	(Ebrahim, 2020)
CSM programs	Brand imagery and feelings	(Hoeffler and Keller, 2002)
Marketing mix elements	Brand recall	(Huang and Sarigöllü, 2012)
Female celebrities	Brand credibility	(Spry et al., 2011)
Expert interviews validate forecasts	Brand development	(Burmann et al., 2009)
Explore other variables	Brand name extendibility	(Rangaswamy et al., 1993)

Source: Constructed by authors using data from the Scopus database

authors, and journals in brand equity research. Secondly, addressing RQ2, it is evident that Aaker's CBBE and Keller's CBBE serve as fundamental theoretical frameworks that have profoundly influenced subsequent research in brand equity. Moreover, the categorization of brand equity into various dimensions such as CBBE, SBBE, EBBE, FBBE, and IBBE is common in scholarly discourse. Thirdly, regarding RQ3, Figures 6-10 offer visual representations of the thematic evolution of brand equity research over time, shedding light on emerging topics and research clusters.

In consideration of RQ4, it is imperative to identify potential research gaps and opportunities for future investigations in brand equity, thereby enriching the scholarly discourse in this field. As indicated from the top 100 most cited documents of the 1483 documents, future research endeavors primarily focus on exploring novel factors impacting brand equity and its dimensions (Table 6). Besides, more additional affective independent variables should be explored (Biedenbach and Marell, 2010), along with mediating and moderating variables (Sasmita and Mohd Suki, 2015).

Additionally, there is a need to broaden the scope to enrich the research in this field by using probability samples (Hur et al., 2014; Chen, 2010), cross-cultural comparisons (Lai et al., 2010; Xi and Hamari, 2020), longitudinal research design (Dolbec and Chebat, 2013; Spry et al., 2011; Chen, 2010), multiple measurement (Kim et al., 2003; Kim et al., 2008), in context of different industries or products. Attention should be given to the model developing (Biedenbach and Marell, 2010; Liu et al., 2017; Theurer et al., 2018) and testing (Madhavaram et al., 2005; Van Osselaer and Alba, 2000), interaction effect exploring (Baumgarth and Schmidt, 2010; Faircloth et al., 2001; Hur et al., 2014; Yoo et al., 2000), and consumer behavior (Ding and Tseng, 2015; Ebrahim, 2020; Hur et al., 2014; Keller, 2016).

6. CONCLUSION

This study's findings offer valuable insights for both academia and industry. Academically, it sheds light on influential publications, authors, journals, theoretical models, thematic evolution, and

research gaps in brand equity research. This knowledge contributes to the advancement of brand equity theory and informs future research directions. For industry practitioners, the study provides actionable insights for optimizing brand management strategies and investment decisions.

However, it's essential to acknowledge its limitations. The study is confined to publications indexed in the SCOPUS database, which may not capture the entirety of the scholarly literature on brand equity. Furthermore, the analysis is limited to the 1993-2023 timeframe, which may overlook significant research prior to 1993. Additionally, the study focuses solely on journal articles, excluding other publication formats like conference papers or book chapters that could also contribute to the understanding of brand equity.

Future research endeavors could explore additional databases beyond SCOPUS, extend the analysis to cover a broader timeframe, and incorporate various publication formats such as conference papers and book chapters. Moreover, employing mixed methods approaches could offer a more nuanced understanding of the complex landscape of brand equity research. These enhancements would contribute to a more comprehensive and holistic exploration of the subject matter, enriching scholarly discourse and advancing our understanding of brand equity dynamics.

REFERENCES

- Aaker, D.A. (1991), Managing brand equity. Journal of Marketing, 56(2), 125.
- Aaker, D.A., Joachimsthaler, E. (2000), The brand relationship spectrum: The key to the brand architecture challenge. California Management Review, 4, 8-23.
- Abdullah, D., Siraj, S. (2016), Brand Equity through customer engagement in social media: A critical review. IOSR Journal of Business and Management, 18(8), 38-46.
- Akgözlü, E., Kılıç, S. (2021), The meditating effect of brand love in the relationship between brand experience and brand equity. Business and Management Studies: An International Journal, 9(2), 625-648.
- Algharabat, R., Rana, N.P., Alalwan, A.A., Baabdullah, A., Gupta, A. (2020), Investigating the antecedents of customer brand engagement and consumer-based brand equity in social media. Journal of Retailing and Consumer Services, 53, 101767.
- Al-Mosawi, A.J. (2020), A corrected H-Index for academic leadership determination: A bibliographic research. Archives of Health Science, 4 1-7
- Alonso, S., Cabrerizo, F.J., Herrera-Viedma, E., Herrera, F. (2010), Hg-index: A new index to characterize the scientific output of researchers based on the h-and g-indices. Scientometrics, 82(2), 392-400.
- Baldauf, A., Cravens, K.S., Binder, G. (2003), Performance consequences of brand equity management: Evidence from organizations in the value chain. Journal of Product and Brand Management, 12(4), 220-236.
- Baumgarth, C., Schmidt, M. (2010), How strong is the business-to-business brand in the workforce? An empirically-tested model of "internal brand equity" in a business-to-business setting. Industrial Marketing Management, 39(8), 1250-1260.
- Biedenbach, G., Marell, A. (2010), The impact of customer experience on brand equity in a business-to-business services setting. Journal of Brand Management, 17(6), 446-458.

- Boo, S., Busser, J., Baloglu, S. (2009), A model of customer-based brand equity and its application to multiple destinations. Tourism Management, 30(2), 219-231.
- Bruhn, M., Schoenmueller, V., Schäfer, D.B. (2012), Are social media replacing traditional media in terms of brand equity creation? Management Research Review, 35(9), 770-790.
- Buil, I., de Chernatony, L., Martínez, E. (2013), Examining the role of advertising and sales promotions in brand equity creation. Journal of Business Research, 66(1), 115-122.
- Burmann, C., Jost-Benz, M., Riley, N. (2009), Towards an identity-based brand equity model. Journal of Business Research, 62(3), 390-397.
- Cannella, B., Finkelstein, S., Hambrick, D.C. (2009), Strategic leadership: Theory and research on executives, top management teams, and boards. In: Strategic Leadership: Theory and Research on Executives, Top Management Teams, and Boards. New York: Oxford Academic.
- Chatzipanagiotou, K., Veloutsou, C., Christodoulides, G. (2016), Decoding the complexity of the consumer-based brand equity process. Journal of Business Research, 69(11), 5479-5486.
- Chen, C.F., Myagmarsuren, O. (2010), Exploring relationships between mongolian destination brand equity, satisfaction and destination loyalty. Tourism Economics, 16(4), 981-994.
- Chen, Y.S. (2010), The drivers of green brand equity: Green brand image, green satisfaction, and green trust. Journal of Business Ethics, 93(2), 307-319.
- Christodoulides, G., Cadogan, J.W., Veloutsou, C. (2015), Consumer-based brand equity measurement: Lessons learned from an international study. International Marketing Review, 32(3-4), 307-328.
- Christodoulides, G., de Chernatony, L. (2010), Consumer-based brand equity conceptualisation and measurement: A literature review. International Journal of Market Research, 52(1), 43-66.
- Colicev, A., Malshe, A., Pauwels, K. (2018), Social media and customer-based brand equity: An empirical investigation in retail industry. Administrative Sciences, 8(3), 55.
- Datta, H., Ailawadi, K.L., Van Heerde, H.J. (2017), How well does consumer-based brand equity align with sales-based brand equity and marketing-mix response? Journal of Marketing, 81(3), 1-20.
- De Almeida, M.I.S., Coelho, R.L.F., de Oliveira, D.S., Camargo, A., Savioli, P. (2020), Sales-based brand equity as a performance driver in 'The country of soccer'. Brand equity baseado em vendas como driver do desempenho no 'País do Futebol.' Revista de Administracao Contemporanea, 24(2), 134-150.
- Ding, C.G., Tseng, T.H. (2015), On the relationships among brand experience, hedonic emotions, and brand equity. European Journal of Marketing, 49(7-8), 994-1015.
- Dolbec, P.Y., Chebat, J.C. (2013), The impact of a flagship vs. a brand store on brand attitude, brand attachment and brand equity. Journal of Retailing, 89(4), 460-466.
- Dressler, M., Paunovic, I. (2021), The value of consistency: Portfolio labeling strategies and impact on winery brand equity. Sustainability, 13(3), 1400.
- Dwivedi, A., Johnson, L.W., Wilkie, D.C., De Araujo-Gil, L. (2019), Consumer emotional brand attachment with social media brands and social media brand equity. European Journal of Marketing, 53(6), 1176-1204.
- Ebrahim, R.S. (2020), The role of trust in understanding the impact of social media marketing on brand equity and brand loyalty. Journal of Relationship Marketing, 19(4), 287-308.
- Ekinci, Y., Japutra, A., Molinillo, S., Uysal, M. (2023), Extension and validation of a novel destination brand equity model. Journal of Travel Research, 62(6), 1257-1276.
- Faircloth, J.B., Capella, L.M., Alford, B.L. (2001), The effect of brand attitude and brand image on brand equity. Journal of Marketing

- Theory and Practice, 9(3), 61-75.
- French, A., Smith, G. (2013), Measuring brand association strength: A consumer based brand equity approach. European Journal of Marketing, 47(8), 1356-1367.
- Guha, S., Mandal, A., Kujur, F. (2021), The social media marketing strategies and its implementation in promoting handicrafts products: A study with special reference to Eastern India. Journal of Research in Marketing and Entrepreneurship, 23(2), 339-364.
- Herrero, A., San Martín, H., de los Salmones, M.M.G., Collado, J. (2017), Examining the hierarchy of destination brands and the chain of effects between brand equity dimensions. Journal of Destination Marketing and Management, 6(4), 353-362.
- Hoeffler, S., Keller, K.L. (2002), Building brand equity through corporate societal marketing. Journal of Public Policy and Marketing, 21(1), 78-89.
- Huang, L., Liu, M.T. (2022), Backfires on firms' intangible assets of the casino industry in Macau and Las Vegas: Investigating advertising expenditure. Asia Pacific Journal of Marketing and Logistics, 34(9), 1956-1975.
- Huang, R., Sarigöllü, E. (2012), How brand awareness relates to market outcome, brand equity, and the marketing mix. Journal of Business Research, 65(1), 92-99.
- Hur, W.M., Kim, H., Woo, J. (2014), How CSR leads to corporate brand equity: Mediating mechanisms of corporate brand credibility and reputation. Journal of Business Ethics, 125(1), 75-86.
- Husnain, M., Syed, F., Akhtar, W., Usman, M. (2020), Effects of brand hate on brand equity: The role of corporate social irresponsibility and similar competitor offer. Marketing and Management of Innovations, 3, 75-86.
- Jin, B.H., Liang, L.M., Rousseau, R., Egghe, L. (2007), The R-and AR-indices: Complementing the h-index. Chinese Science Bulletin, 52(6), 855-863.
- Kapferer, J.I. (2005), The new strategic brand management: Creating and sustaining brand equity long term. Kogan Page Publishers, 42(9), 5362.
- Keller, K.L. (1993), Conceptualizing, measuring, and managing customer-based brand equity. Journal of Marketing, 57(1), 1-22.
- Keller, K.L. (2016), Reflections on customer-based brand equity: Perspectives, progress, and priorities. AMS Review, 6(12), 1-6.
- Kim, H.B., Kim, W.G., An, J.A. (2003), The effect of consumer-based brand equity on firms' financial performance. Journal of Consumer Marketing, 20(4-5), 335-351.
- Kim, R.B., Yoon, D.H. (2018), Marketing accountability of Korea corporate: The relationship between branding investments and financial performance. Engineering Economics, 29(3), 7823.
- Kim, W.G., Jin-Sun, B., Kim, H.J. (2008), Multidimensional customerbased brand equity and its consequences in midpriced hotels. Journal of Hospitality and Tourism Research, 32(2), 235-254.
- King, C., Grace, D. (2009), Employee based brand equity: A third perspective. Services Marketing Quarterly, 30(2), 122-147.
- King, C., Grace, D. (2010), Building and measuring employee-based brand equity. European Journal of Marketing, 44(7), 938-971.
- Kuhn, K.A.L., Alpert, F., Pope, N.K.L. (2008), An application of Keller's brand equity model in a B2B context. Qualitative Market Research, 11(1), 40-58.
- Kumar, R.S., Dash, S., Malhotra, N.K. (2018), The impact of marketing activities on service brand equity: The mediating role of evoked experience. European Journal of Marketing, 52(3-4), 596-618.
- Kusumaningrum, S.D. (2023), Sustainability and destination branding: A review of research trends. Turisztikai És Vidékfejlesztési Tanulmányok, 7(4), 110-127.
- Lai, C.S., Chiu, C.J., Yang, C.F., Pai, D.C. (2010), The effects of corporate social responsibility on brand performance: The mediating effect of

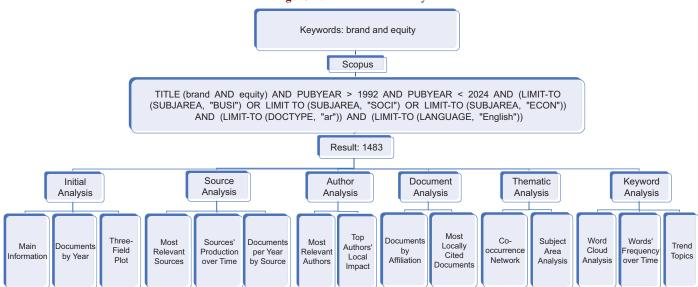
- industrial brand equity and corporate reputation. Journal of Business Ethics, 95(3), 457-469.
- Lassar, W., Mittal, B., Sharma, A. (1995), Measuring customer-based brand equity. Journal of Consumer Marketing, 12(4), 11-19.
- Lee, G., Leh, F. (2011), Dimensions of customer-based brand equity: A study on Malaysian brands. Journal of Marketing Research and Case Studies, 2011, 821981.
- Lee, J.S., Back, K.J. (2010), Reexamination of attendee-based brand equity. Tourism Management, 31(3), 395-401.
- Leone, R.P., Rao, V.R., Keller, K.L., Luo, A.M., McAlister, L., Srivastava, R. (2006), Linking brand equity to customer equity. Journal of Service Research, 9, 125-138.
- Li, W., Fu, T., Huang, Z. (2016), Will consumers' learning motivation affect their brand loyalty? Research on moderating role of brand cognition. American Journal of Industrial and Business Management, 6(11), 1075-1084.
- Li, Y.M., Ellis, J.L. (2014), Consumers' willingness to pay using an experimental auction methodology: Applications to brand equity. International Journal of Consumer Studies, 38(4), 435-440.
- Liu, M.T., Wong, I.A., Tseng, T.H., Chang, A.W.Y., Phau, I. (2017), Applying consumer-based brand equity in luxury hotel branding. Journal of Business Research, 81, 192-202.
- Loudiyi, H., Chetioui, Y., Lebdaoui, H. (2022), Economics of electric vehicle adoption: An integrated framework for investigating the antecedents of perceived value and purchase intent. International Journal of Economics and Financial Issues, 12(5), 29-38.
- Madhavaram, S., Badrinarayanan, V., McDonald, R.E. (2005), Integrated marketing communication (IMC) and brand identity as critical components of brand equity strategy: A conceptual framework and research propositions. Journal of Advertising, 34(4), 69-80.
- Manimont, G., Pike, S., Beatson, A., Tuzovic, S. (2022), Culinary destination consumer-based brand equity: Exploring the influence of tourist gaze in relation to FoodPorn on social media. Tourism Recreation Research, 47(3), 221-240.
- McClelland, S., Mitin, T., Nabavizadeh, N., Fuller, C.D., Thomas, C.R., Jaboin, J.J. (2019), Use of the g-index for assessment of citationbased scholarly activity of United States radiation oncology residents and subsequent choice of academic versus private practice career. Reports of Practical Oncology and Radiotherapy, 24(3), 294-297.
- Mohd, N.Y., Nasser, M.N., Mohamad, O. (2007), Does image of country-of-origin matter to brand equity? Journal of Product and Brand Management, 16(1), 38-48.
- Mourad, M., Ennew, C., Kortam, W. (2011), Brand equity in higher education. International Journal of Bank Marketing, 29(4), 403-420.
- Nam, J., Ekinci, Y., Whyatt, G. (2011), Brand equity, brand loyalty and consumer satisfaction. Annals of Tourism Research, 38(3), 1009-1030
- Netemeyer, R.G., Krishnan, B., Pullig, C., Wang, G., Yagei, M., Dean, D., Ricks, J., Wirth, F. (2004), Developing and validating measures of facets of customer-based brand equity. Journal of Business Research, 57(2), 209-224.
- Nguyen, T.D., Dadzie, C., Davari, A., Guzman, F. (2015), Intellectual capital through the eyes of the consumer. Journal of Product and Brand Management, 24(6), 554-566.
- Nørskov, S., Chrysochou, P., Milenkova, M. (2015), The impact of product innovation attributes on brand equity. Journal of Consumer Marketing, 32(4), 245-254.
- Oppong, P.K., Mensah, J., Addae, M. (2022), Effect of brand equity on consumers word-of-mouth behaviour in herbal market in Ghana. African Journal of Business and Economic Research, 17(3), 191-212.
- Pappu, R., Cooksey, R.W., Quester, P.G. (2005), Consumer-based brand equity: Improving the measurement Empirical evidence. Journal of Product and Brand Management, 14(3), 143-154.

- Pappu, R., Quester, P. (2006), Does customer satisfaction lead to improved brand equity an empirical examination of two categories of retail brands. Journal of Product and Brand Management, 15(1), 4-14.
- Pappu, R., Quester, P.G., Cooksey, R.W. (2006), Consumer-based brand equity and country-of-origin relationships: Some empirical evidence. European Journal of Marketing, 40(5-6), 696-717.
- Parrish, F., Nevins, S. (2023), Mass personalisation: A strategy for building brand equity in the healthcare sector. Journal of Brand Strategy, 12(1), 6-24.
- Qiao, L., Wang, H. (2017), Building a Strong Customer-brand Relationship from CBBE. In: Proceedings of the International Conference on Transformations and Innovations in Management (ICTIM).
- Rangaswamy, A., Burke, R.R., Oliva, T.A. (1993), Brand equity and the extendibility of brand names. International Journal of Research in Marketing, 10(1), 61-75.
- Rodrigues, P., Martins, F.V. (2016), Perceptual and behavioural dimensions: measuring brand equity consumer based. Journal of fashion marketing and management: An International Journal, 20(4), 507-519.
- San Martín, H., Herrero, A., de los Salmones, M.M.G. (2019), An integrative model of destination brand equity and tourist satisfaction. Current Issues in Tourism, 22(16), 1992-2013.
- Sasmita, J., Mohd Suki, N. (2015), Young consumers' insights on brand equity: Effects of brand association, brand loyalty, brand awareness, and brand image. International Journal of Retail and Distribution Management, 43(3), 276-292.
- Schreiber, M. (2008), A modification of the h-index: The hm-index accounts for multi-authored manuscripts. Journal of Informetrics, 2(3), 211-216.
- Seehanam, N., Akkaranggoon, S., Ungpannsattawung, S. (2018), An analysis of brand equity components in the context of cultural festivals. Mediterranean Journal of Social Sciences, 9(6), 59-68.
- Shi, H., Liu, Y., Kumail, T., Pan, L. (2022), Tourism destination brand equity, brand authenticity and revisit intention: The mediating role of tourist satisfaction and the moderating role of destination familiarity. Tourism Review, 77(3), 751-779.
- Sinurat, W., Dirgantara, I.M.B. (2021), The effects of brand equity, price, and brand proliferation on new product performance through product trial: Evidence from FMCG industry in Indonesia. Diponegoro International Journal of Business, 4(1), 58-68.
- Sirianni, N.J., Bitner, M.J., Brown, S.W., Mandel, N. (2013), Branded service encounters: Strategically aligning employee behavior with the brand positioning. Journal of Marketing, 77(6), 108-123.
- Spry, A., Pappu, R., Cornwell, T.B. (2011), Celebrity endorsement, brand credibility and brand equity. European Journal of Marketing, 45(6), 882-909.
- Stukalina, Y., Pavlyuk, D. (2021), Using customer-based brand equity model in the higher education context: Simulating the current university's brand. Business, Management and Economics

- Engineering, 19(2), 272-288.
- Su, J., Tong, X. (2015), Brand personality and brand equity: Evidence from the sportswear industry. Journal of Product and Brand Management, 24(2), 124-133.
- Tasci, A.D.A. (2020), Exploring the analytics for linking Consumer-Based Brand Equity (CBBE) and Financial-Based Brand Equity (FBBE) of destination or place brands. Place Branding and Public Diplomacy, 16(1), 36-59.
- Theurer, C.P., Tumasjan, A., Welpe, I.M., Lievens, F. (2018), Employer branding: A brand equity-based literature review and research agenda. International Journal of Management Reviews, 20(1), 155-179.
- Tong, X., Hawley, J.M. (2009), Creating brand equity in the Chinese clothing market: The effect of selected marketing activities on brand equity dimensions. Journal of Fashion Marketing and Management, 13(4), 566-581.
- Triono, S.P.H., Huriyati, R., Sultan, M.A. (2021), The influence of user-generated content to consumer-based brand equity through involvement in Indonesia's top brand lipstic consumer. Jurnal Manajemen Indonesia, 21(1), 17-29.
- Van Osselaer, S.M.J., Alba, J.W. (2000), Consumer learning and brand equity. Journal of Consumer Research, 27(1), 1-16.
- Varsha, P.S., Akter, S., Kumar, A., Gochhait, S., Patagundi, B. (2021), The impact of artificial intelligence on branding. Journal of Global Information Management, 29(4), 26.
- Wei, Z. (2022), Impact of organizational brand-building strategies on organizational brand equity: A moderating role of brand-oriented leadership. Frontiers in Psychology, 13, 919054.
- Wood, L. (2000), Brands and brand equity: Definition and management. Management Decision, 38(9), 662-669.
- Xi, N., Hamari, J. (2020), Does gamification affect brand engagement and equity? A study in online brand communities. Journal of Business Research, 109, 449-460.
- Yoo, B., Donthu, N. (2001), Developing and validating a multidimensional consumer-based brand equity scale. Journal of Business Research, 52(1), 1-14.
- Yoo, B., Donthu, N., Lee, S. (2000), An examination of selected marketing mix elements and brand equity. Journal of the Academy of Marketing Science, 28(2), 195-211.
- Zahari, A.R., Esa, E., Rajadurai, J., Azizan, N.A., Tamyez, P.F.M. (2020), The effect of corporate social responsibility practices on brand equity: An examination of Malaysia's top 100 brands. Journal of Asian Finance, Economics and Business, 7(2), 271-280.
- Zarantonello, L., Grappi, S., Formisano, M., Brakus, J. (2020), How consumer-based brand equity relates to market share of global and local brands in developed and emerging countries. International Marketing Review, 37(2), 345-375.
- Zhang, C.T. (2010), Relationship of the h-index, g-index, and e-index. Journal of the American Society for Information Science and Technology, 61(3), 625-628.

APPENDIX

Figure A: Schema of this study



Source: Constructed by authors.